

DATE:

CHECKED:

## HBP-1250-4 BLOWER PURGE DESICCANT AIR DRYER GENERAL ARRANGEMENT

SHEET: 1 OF 2

AT20-771

DRAWING NO.

REV.

TOLERANCES UNLESS OTHERWISE SPECIFIED:

FRACTIONS =  $\pm$  1/4 "
ANGLES =  $\pm$  3°

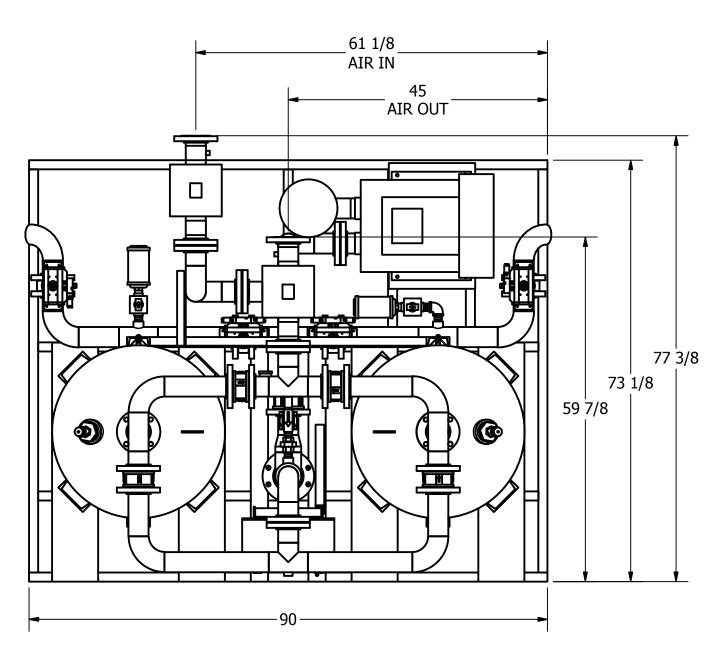
INCHES =  $\pm$  1/2 " FINISH = 250 REV. ECO.

1188

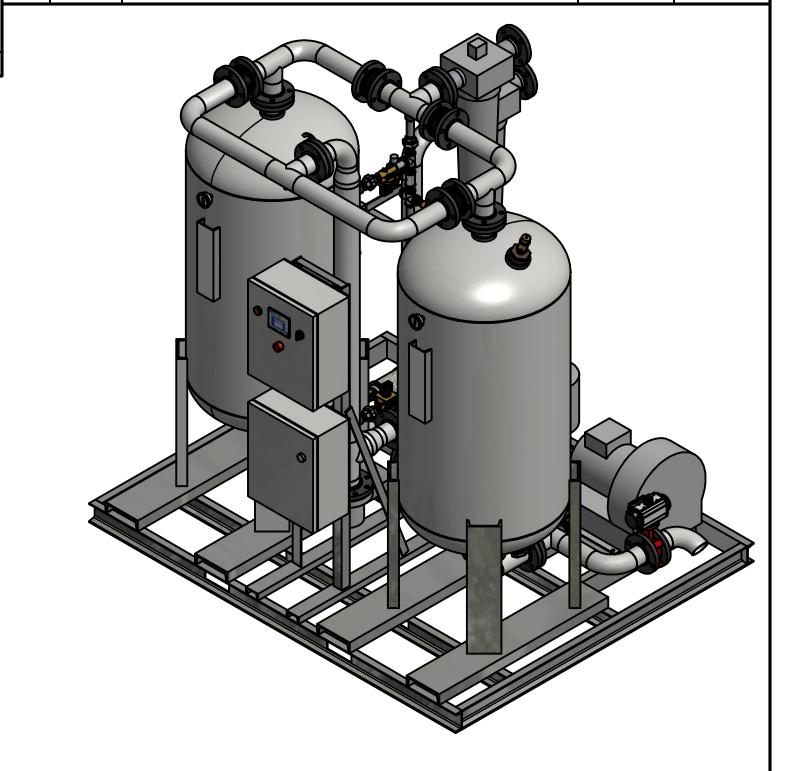
D

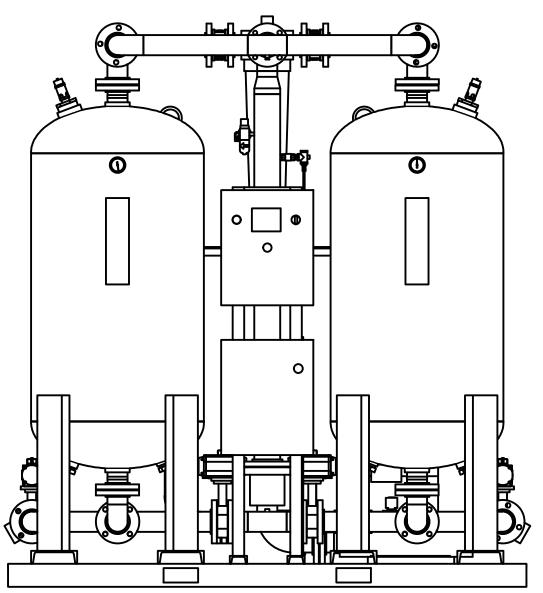
THE SPECIFICATIONS AND DRAWINGS DISCLOSED HEREIN ARE THE SOLE PROPERTY OF ALTEC AIR, AND SHALL NOT BE COPIED OR USED AS THE BASIS FOR SALE OR MANUFACTURE WITHOUT EXPRESS WRITTEN PERMISSION.

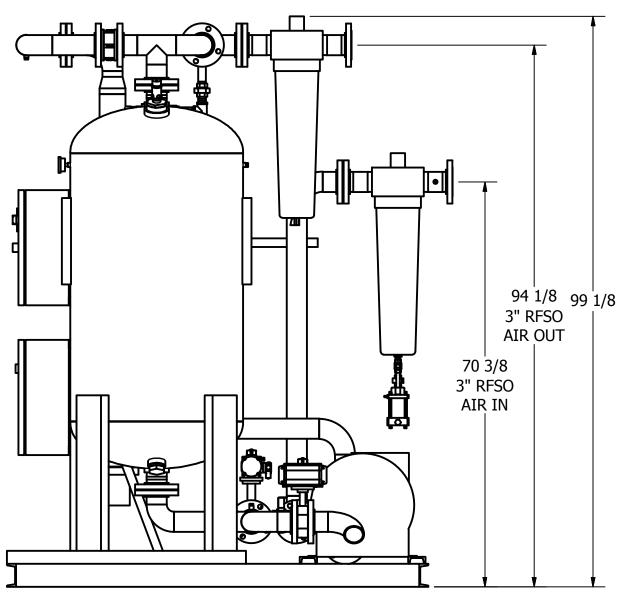
REVISION LOG		
DESCRIPTION	DATE	APPROVE
PRODUCTION UPDATES	10/13/2021	WS



SCALE: N/A







PRELIMINARY



DATE:

CHECKED:

## HBP-1250-4 BLOWER PURGE DESICCANT AIR DRYER **GENERAL ARRANGEMENT**

SHEET: 2 OF 2

DRAWING NO. AT20-771

SCALE: N/A

FINISH = 250

**PRELIMINARY** 

**TOLERANCES UNLESS** OTHERWISE SPECIFIED:

FRACTIONS =± 1/4 "

ANGLES  $=\pm$  3° INCHES = $\pm$  1/2 " THE SPECIFICATIONS AND DRAWINGS DISCLOSED HEREIN ARE THE SOLE PROPERTY OF ALTEC AIR, AND SHALL NOT BE COPIED OR USED AS THE BASIS FOR SALE OR MANUFACTURE WITHOUT EXPRESS WRITTEN PERMISSION.

		REVISION LOG		
٧.	ECO.	DESCRIPTION	DATE	APPROVED
)	1188	PRODUCTION UPDATES	10/13/2021	WS

ITEM	QTY	DESCRIPTION
1	2	CHECK VALVE, PURGE
2	2	CHECK VALVE, OUTLET
3	1	SOLENOID VALVE, REPRESS
4	1	PRESSURE REGULATOR, CONTROL
5	1	PRESSURE GAUGE, CONTROL
6	1	PARTICULATE AFTER-FILTER
7	1	MOISTURE INDICATOR
8	1	DEW POINT PROBE (OPTIONAL)
9	1	COALESCING PRE-FILTER
10	1	SOLENOID VALVE, 2%
11	1	CHECK VALVE, BLOWER
12	2	RELIEF VALVE, TANK
13	2	PRESSURE GAUGE, TANK
14	1	25KW HEATER
15	2	BUTTERFLY VALVE, INLET
16	1	ZERO LOSS DRAIN
17	1	FILTER, BLOWER
18	1	5 HP BLOWER
19	2	BUTTERFLY VALVE, EXHAUST
20	2	MUFFLER, EXHAUST
21	1,850 LBS	DESSICANT

PARTS LIST

